Electrolux

Gas Front Load Dryers EIMGD60LT, EIMGD60JIW

IQ-Touch[™] Electronic Controls Featuring Perfect Steam[™]



Island White Optional Luxury-Glide® Touch-2-Open™ Pedestals Shown in

Available Colors

Titanium

Titanium EIMGD60LT



Gentlest Dry¹

Our gentlest dryer offers exclusive technology that gently tumbles clothes with exceptional temperature control to help protect fabric.



Fastest Dry Time²

Fastest dryer with just 14 minutes to dry.



steam ŵ add

Perfect Steam[™] Dryer

Largest Capacity Dryer³

The latest technology removes wrinkles and freshens clothes. "Add Steam" option can be used with select cycles.

Dry the most in one load with 8.0 cu. ft. capacity.

Capacity D.O.E.	8.0 Cu. Ft.
Features	
Door Design	Signature Soft-Arc
Electronic Controls	IQ-Touch [™] with LCD Displa
Perfect Steam [™] Dry System	Yes
Dry System	Gentle Tumble™
Sound System	Luxury-Quiet™
Lighting	Luxury-Design®
System	Luxury-Dry™
Touch-2-Open [™] /(Close) Door	Yes
Moisture Sensor	Exact Dry™
Dryer Drum	Stainless Steel
Tumble Speed (RPM)	50
Reversible Door	Yes
Adjustable Leveling Legs	Yes
NSF® Certified	Sanitize
Cycles	
Fast Dry, My Favorite (1), Heavy Duty, Mixed Load*, Towels, Normal*, Casual*, Delicate*, Allergen, Timed Dry, Perfect Steam* (Can be used with Add Steam option)	11
Specialty Cycles – Jeans, Warm Up, Stuffed Animals, Pet Beds, Active Wear, Bedding, Air Clean	7
Options	
Temperature Selections	5
Add Steam	5
Electronic Auto Dry System	Yes
	4
Manual Timed Dry Selections	22
Delay Start (Hours)	
End-of-Cycle Chime	Adjustable
Extended Tumble	Yes
Anti-Static	Yes
Line Dry	Yes
Shrink Guard	Yes
Dryness Levels	4
Installation Options Freestanding, Under Counter*, Stacked (Above Washer),Pedestal, Hidden (In Closet), Second Floor, 4-Way Dryer Venting	Yes
Accessories	Optional
Accessories Luxury-Giide® Touch-2-Open™/(Close) Pedestal – Titanium – PN# EPWD15T Island White – PN # EPWD15IW	Optional Optional
Accessories Luxury-Glide® Touch-2-Open [™] /(Close) Pedestal – Titanium – PN # EPWD15T Island White – PN # EPWD15W Dryer Stacking Kit – PN # STACKIT4X	· · · · · · · · · · · · · · · · · · ·
Accessories Luxury-Glide® Touch-2-Open [™] /(Close) Pedestal – Titanium – PN # EPWD15T Island White – PN # EPWD15IW Dryer Stacking Kit – PN # STACKIT4X LP Gas Conversion Kit – PN # PCK4200	Optional Optional
Accessories Luxury-Glide® Touch-2-Open [™] /(Close) Pedestal – Titanium – PN # EPWD15T Island White – PN # EPWD15IW Dryer Stacking Kit – PN # STACKITAX LP Gas Conversion Kit – PN # PCK4200 Mobile Home Installation Kit – PN # 137067200	Optional
Accessories Luxury-Clide® Touch-2-Open [™] /(Close) Pedestal – Titanium – PN # EPWD15T Island White – PN # EPWD15IW Dryer Stacking Kit – PN # STACKIT4X LP Gas Conversion Kit – PN # PCK4200 Mobile Home Installation Kit – PN # 137067200 Drying Rack – PN # 137453000 Specifications	Optional Optional Optional
Accessories Luxury-Glide® Touch-2-Open [™] /(Close) Pedestal – Titanium – PN # EPWD15T Island White – PN # EPWD15IW Dryer Stacking Kit – PN # STACKIT4X LP Gas Conversion Kit – PN # PCK4200 Mobile Home Installation Kit – PN # 137067200 Drying Rack – PN # 137453000 Specifications	Optional Optional Optional
Accessories Luxury-Glide® Touch-2-Open [™] /(Close) Pedestal – Titanium – PN # EPWD15T Island White – PN # EPWD15IW Dryer Stacking Kit – PN # STACKIT4X LP Gas Conversion Kit – PN # PCK4200 Mobile Home Installation Kit – PN # 137067200 Drying Rack – PN # 137453000 Specifications	Optional Optional Optional
Accessories Luxury-Glide® Touch-2-Open [™] /(Close) Pedestal – Titanium – PN # EPWD15T Island White – PN # EPWD15IW Dryer Stacking Kit – PN # STACKITAX LP Gas Conversion Kit – PN # PCK4200 Mobile Home Installation Kit – PN # 137067200 Drying Rack – PN # 137453000 Specifications Color –	Optional Optional Optional Optional
Accessories Luxury-Glide® Touch-2-Open "/(Close) Pedestal – Titanium – PN # EPWD15T Island White – PN # EPWD15IW Dryer Stacking Kit – PN # STACKIT4X LP Gas Conversion Kit – PN # PCK4200 Mobile Home Installation Kit – PN # 137067200 Drying Rack – PN # 137453000 Specifications Color – Titanium Island White	Optional Optional Optional Optional T
Accessories Luxury-Glide® Touch-2-Open®/(Close) Pedestal – Titanium – PN # EPWD15T Island White – PN # EPWD15W Dryer Stacking Kit – PN # STACKIT4X LP Gas Conversion Kit – PN # PCK4200 Mobile Home Installation Kit – PN # 137067200 Drying Rack – PN # 137453000 Specifications Color – Titanium Island White Product Dimensions – Height Without 15" Pedestal)	Optional Optional Optional Optional T IW 38"
Accessories Luxury-Glide® Touch-2-Open®/(Close) Pedestal – Titanium – PN # EPWD15T Island White – PN # EPWD15W Dryer Stacking Kit – PN # STACKIT4X LP Gas Conversion Kit – PN # PCK4200 Mobile Home Installation Kit – PN # 137067200 Drying Rack – PN # 137453000 Specifications Color – Titanium Island White Product Dimensions – Height Without 15" Pedestal) (With 15" Pedestal)	Optional Optional Optional Optional T IW W 38" 53"
Accessories Luxury-Glide® Touch-2-Open "/(Close) Pedestal – Titanium – PN # EPWD15T Island White – PN # EPWD15W Dryer Stacking Kit – PN # STACKIT4X LP Gas Conversion Kit – PN # PCK4200 Mobile Home Installation Kit – PN # 137067200 Drying Rack – PN # 137453000 Specifications Color – Titanium Island White Product Dimensions – Height Without 15" Pedestal) (With 15" Pedestal) Width	Optional Optional Optional Optional T IW 38" 53" 27"
Accessories Luxury-Glide® Touch-2-Open®/(Close) Pedestal – Titanium – PN # EPWD15T Island White – PN # EPWD15W Dryer Stacking Kit – PN # STACKIT4X LP Gas Conversion Kit – PN # PCK4200 Mobile Home Installation Kit – PN # 137067200 Drying Rack – PN # 137453000 Specifications Color – Titanium Island White Product Dimensions – Height Without 15" Pedestal) (With 15" Pedestal) Width Depth (to Center of Arc Not Including Hose) (with 90° Door Open)	Optional Optional Optional Optional T IW 38" 53" 27" 27" 31-1/2" 50-5/8"
Accessories Luxury-Glide® Touch-2-Open "/(Close) Pedestal – Titanium – PN # EPWD15T Island White – PN # EPWD15W Dryer Stacking Kit – PN # STACKIT4X LP Gas Conversion Kit – PN # PCK4200 Mobile Home Installation Kit – PN # 137067200 Drying Rack – PN # 137453000 Specifications Color – Titanium Island White Product Dimensions – Height Without 15" Pedestal) (With 15" Pedestal) (With 15" Pedestal) (With 15" Pedestal) (With 90" Door Open) Maximum Exhaust Duct Length' (Ft.)	Optional Optional Optional Optional T IW 38" 53" 27" 31-1/2"
Accessories Luxury-Glide® Touch-2-Open "/(Close) Pedestal – Titanium – PN # EPWD15T Island White – PN # EPWD15W Dryer Stacking Kit – PN # STACKIT4X LP Gas Conversion Kit – PN # PCK4200 Mobile Home Installation Kit – PN # 137067200 Drying Rack – PN # 137453000 Specifications Color – Titanium Island White Product Dimensions – Height Without 15" Pedestal) (With 15" Pedestal) (With 15" Pedestal) (With 15" Pedestal) (With 15" Podestal) (With 15" P	Optional Optional Optional Optional T IW 38" 53" 27" 27" 31-1/2" 50-5/8"
Accessories Luxury-Glide® Touch-2-Open®/(Close) Pedestal – Titanium – PN # EPWD15T Island White – PN # EPWD15W Dryer Stacking Kit – PN # STACKIT4X LP Gas Conversion Kit – PN # PCK4200 Mobile Home Installation Kit – PN # 137067200 Drying Rack – PN # 137453000 Specifications Color – Titanium Island White Product Dimensions – Height Without 15° Pedestal) (With 15° Pedestal) (With 15° Pedestal) Width Depth (to Center of Arc Not Including Hose) (with 90° Door Open) Maximum Exhaust Duct Length° (Ft.) Gas/Power Supply Connection Location	Optional Optional Optional Optional T IW 38" 53" 27" 31-1/2" 50-5/8" 125 Bottom Center Rear /
Accessories Luxury-Glide® Touch-2-Open "/(Close) Pedestal – Titanium – PN # EPWD15T Island White – PN # EPWD15W Dryer Stacking Kit – PN # STACKIT4X LP Gas Conversion Kit – PN # PCK4200 Mobile Home Installation Kit – PN # 137067200 Drying Rack – PN # 137453000 Specifications Color – Titanium Island White Product Dimensions – Height Without 15" Pedestal) (With 15" P	Optional Optional Optional Optional T IW 38" 53" 27" 31-1/2" 50-5/8" 125 Bottom Center Rear / Bottom Center Rear / Bottom Right Rear
Accessories Luxury-Glide® Touch-2-Open™/(Close) Pedestal – Titanium – PN # EPWD15T Island White – PN # EPWD15W Dryer Stacking Kit – PN # STACKIT4X LP Gas Conversion Kit – PN # PCK4200 Mobile Home Installation Kit – PN # 137067200 Drying Rack – PN# 13745300 Specifications Color – Titanium Island White Product Dimensions – Height Without 15" Pedestal) (With 15" Pedestal) (With 15" Pedestal) (With 15" Pedestal) (With 90" Door Open) Maximum Exhaust Duct Length4 (Ft.) Gas/Power Supply Connection Location Voltage Rating Connected Load (kW Rating) @ 120 Volts ¹	Optional Optional Optional Optional T IW 38" 53" 27" 31-1/2" 50-5/8" 125 Bottom Center Rear / Bottom Right Rear 120V/60 Hz/15A
Accessories Luxury-Glide® Touch-2-Open®/(Close) Pedestal – Titanium – PN # EPWD15T Island White – PN # EPWD15W Dryer Stacking Kit – PN # STACKIT4X LP Gas Conversion Kit – PN # PCK4200 Mobile Home Installation Kit – PN # 137067200 Drying Rack – PN# 137453000 Specifications Color – Titanium Island White Product Dimensions – Height Without 15" Pedestal) (With 15" Pedestal) (With 15" Pedestal) Width Depth (to Center of Arc Not Including Hose) (with 90" Door Open) Maximum Exhaust Duct Length4 (Ft.) Gas/Power Supply Connection Location Voltage Rating Connected Load (KW Rating) @ 120 Volts [±] Amps @ 120 Volts	Optional Optional Optional Optional T IW 38" 53" 27" 31-1/2" 50-5/8" 125 Bottom Center Rear / Bottom Right Rear 120V/60 Hz/15A .835 9
Accessories Luxury-Glide® Touch-2-Open™/(Close) Pedestal – Titanium – PN # EPWD15T Island White – PN # EPWD15W Dryer Stacking Kit – PN # STACKIT4X LP Gas Conversion Kit – PN # PCK4200 Mobile Home Installation Kit – PN # 137067200 Drying Rack – PN# 13745300 Specifications Color – Titanium Island White Product Dimensions – Height Without 15" Pedestal) (With 15" Pedestal) (With 15" Pedestal) (With 15" Pedestal) (With 90" Door Open) Maximum Exhaust Duct Length4 (Ft.) Gas/Power Supply Connection Location Voltage Rating Connected Load (kW Rating) @ 120 Volts ¹	Optional Optional Optional Optional T IW 38" 53" 27" 31-1/2" 50-5/8" 125 Bottom Center Rear / Bottom Right Rear 120V/60 Hz/15A .835

NOTE: Always consult local and national electric, gas & plumbing codes. Refer to Product Installation Guide for detailed installation instructions on the web at electroluxappliances.com. Specifications subject to change.

¹Based on cloth temperature. January 2012.

² Fastest time based on smallest load / Fast Dry cycle selected for various load compositions.
³ Based on manufacturer specifications.

⁴Rigid metal duct preferred, semi-rigid optional and allow deductions for elbows and vents. Refer to Installation Guide on web for additional information.



Gas Front Load Dryers

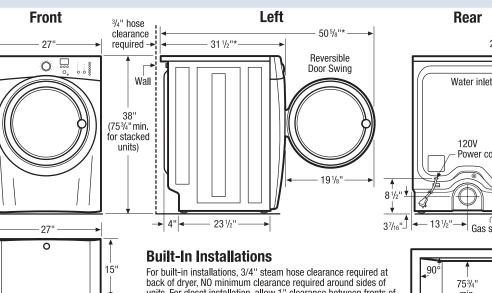
EIMGD60LT, EIMGD60JIW

Electrolux

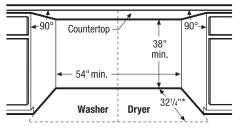
21/2

33/4'

1 7/16'

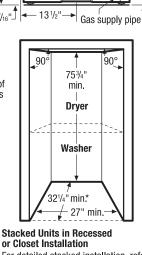


For pulle-in instandants, or a steam nose order and required at back of dryer, NO minimum clearance required around sides of units. For closet installation, allow 1" clearance between fronts of units and door. Location of plumbing, exhaust and utility hookups MUST be considered in built-in installations. For additional xinstallation details, refer to Product Installation Guides on web.



Side-by-Side Units in Under-Counter Installation Requires custom-built countertop and/or cabinetry.

* To achieve minimal depth dimensions or clearances, dryer MUST be vented straight back or with guick-turn 90° elbow.



Rear

120V

Power cord

21/4"→

For detailed stacked installation, refer to instructions included with Stacking Kit or on web. Note: Stacked installation requires modified utility hookup locations for dryer. For details, refer to Product Installation Guide on web.

Gas Dryer Specifications

on web.

- Product Weight 130 Lbs.
- An electrical supply with grounded three-prong receptacle is required. The power supply circuit must be installed in accordance with current edition of National Electrical Code (ANSI/NFPA 70) and local codes & ordinances. (Do not use same circuit as washer.)

151/4"

Voltage Rating - 120V/60 Hz/15 Amps

267/16"

Overall depth of

15" Pedestal

pedestal with drawer

fully extended - 421/2'

Drawer Installation

Elevates dryer height to 53". For detailed pedestal installation, refer to instructions included

with pedestal or on web.

Note: Pedestal Installation

Product Installation Guide

requires modified utility hookup

locations. For details, refer to

- Amps @ 120 Volts = 9 Amps
- Connected Load (kW Rating) @ 120 Volts = .835 kW
- Equipped with 120V 3-wire power supply cord, approx. 60" long.
- Always consult local and national electric, gas & plumbing codes.
- · Can be installed alone, with or without optional 15" pedestal drawer, or stacked above matching Electrolux Washer, which requires installation of optional dryer stacking kit. (For installation details, refer to instructions included with optional pedestal or stacking kit or on web.)
- Can be built in with matching Electrolux Washer in under-counter, recessed or closet installation. Installations requiring countertop and/or cabinetry will require custom building. (Refer to Built-In Installations on this page for cutout dimensions. For additional installation details, refer to Product Installation Guide on web.)
- Closet installation requires vented door with 2 unobstructed louvered openings, minimum 60 sq. in. each, located 3" from top and bottom of door. Full-length 120 sq. in. opening also acceptable. Allow 1" clearance between door and fronts of units.
- Do NOT install in area exposed to dripping water or outdoor weather conditions, or where gasoline or other flammables, including automobiles, are kept or stored.

- Floor MUST be solid with 1" maximum slope. To ensure vibration or movement does not occur, reinforcement of floor may be necessary. Do NOT install on carpeted surface.
- Dryer MUST exhaust to outside of building, NOT into any concealed space.
- equivalent of duct length, determined by length of run and number of elbows needed.
- run length of 125 ft., allow deductions for elbows and vents. If installing semi-rigid metal duct, do not exceed MAXIMUM venting run length of 8 ft., always allow deductions for elbows and vents (Refer to Product Installation Guide on web for additional information). Do NOT use flexible plastic or metal foil duct and use shortest run possible.
- Gas supply line should be 1/2" pipe and MUST have individual shutoff valve.
- · Leveling legs supplied to level dryer properly and reduce excessive noise and vibration.
- Water inlet hose for steam setting connects to cold water supply with "Y" connector and requires 3/4" clearance between back of unit and wall.
- Note: For planning purposes only. Refer to Product Installation Guide on the web at electroluxappliances.com for detailed instructions.

Optional Accessories

- Pedestal Drawers Titanium (PN # EPWD15T), Island White (PN # EPWD15IW)
- Dryer Stacking Kit (PN # STACKIT4X).
- Mobile Home Installation Kit (PN # 137067200).
- LP Gas Conversion Kit (PN # PCK4200).
- Drying Rack (PN# 137453000).

Electrolux Major Appliances, N.A.

USA • 10200 David Taylor Drive • Charlotte, NC 28262 • 1-877-4electrolux (1-877-435-3287) • electroluxappliances.com CANADA • 5855 Terry Fox Way • Mississauga, ON L5V 3E4 • 1-800-265-8352 • electroluxappliances.ca

© 2016 Electrolux Home Products, Inc.

High standards of quality at Electrolux Home Products, Inc. mean we are constantly working to improve our products. We reserve the right to change specifications or discontinue models without notice.

- Dryer equipped for 4-way venting and approved for up to 125-foot-
- Exhaust installation requires minimum 4"-diameter rigid or semi-rigid metal duct with approved, unobstructed vent hood having swing-out damper(s). If installing rigid metal duct (preferred), do not exceed MAXIMUM venting